Williamsburg Community Chapel

Room Descriptions

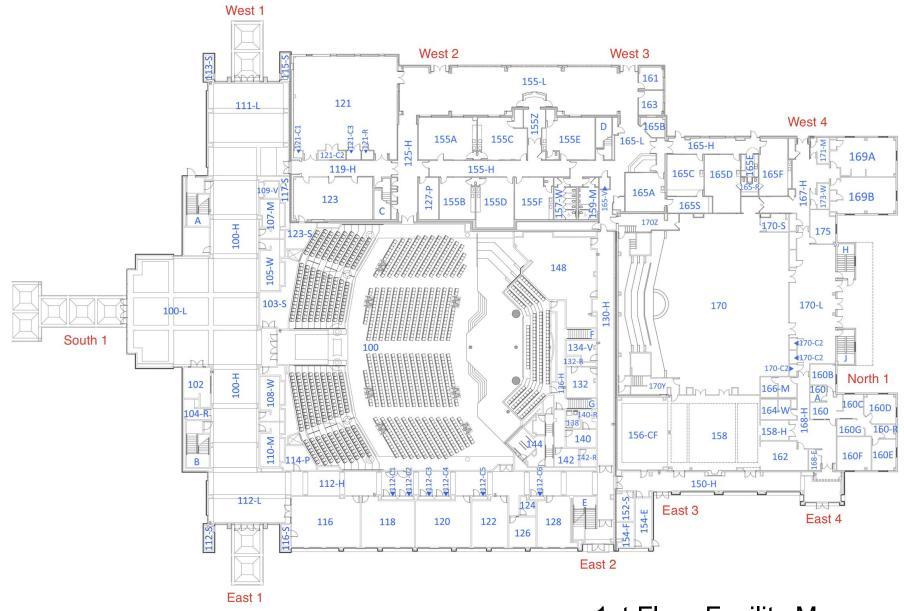
Room Inventory

Large Gathering Rooms:

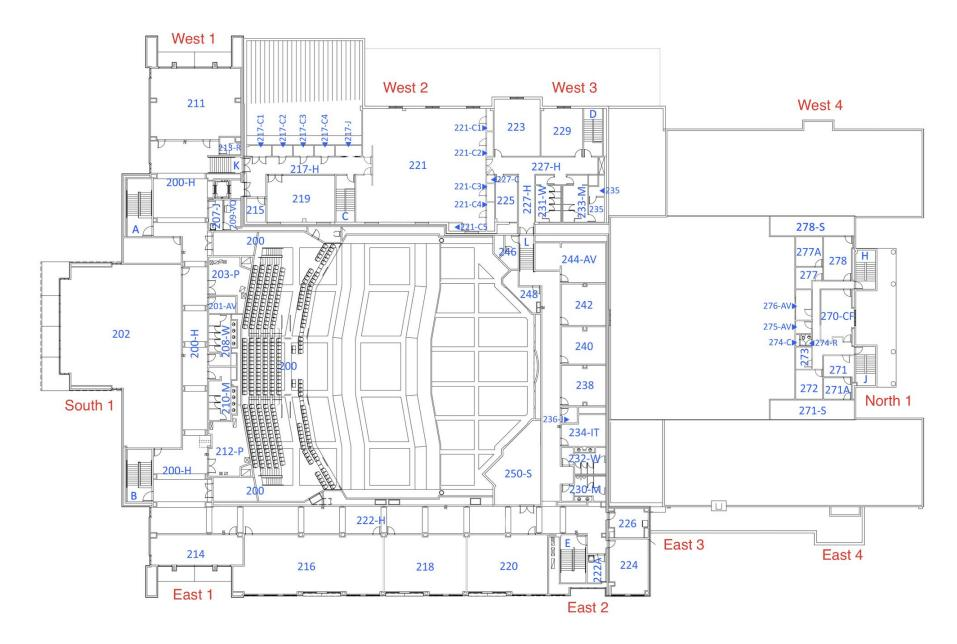
Main Worship Room Student Ministry Worship Room Room 121 (Woodward Hall) Room 221 (Ross Hall) Room 216 (Moog Hall)

Classrooms:

Room 118 Room 219 Room 120 Room 220 Room 122 Room 223 Room 128 **Room 224** Room 158 (Serve Suite) Room 225 **Room 211 Room 229** Room 214 Room 238 **Room 218** Room 240

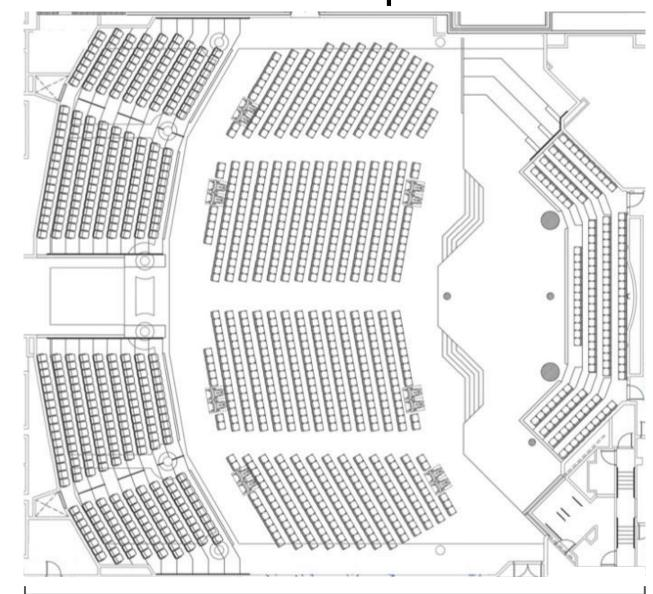


1st Floor Facility Map



2nd Floor Facility Map

Main Worship Room



120'

Main Worship Room Category: Large Gathering Rooms





Located On: 1st Floor

• Closest Entry Door: South 1

• Max Capacity: 1,500

• Custom Setup Available: No

Room Assets

1,500 - Padded Chairs

1 - Choir Riser (140)

1 - Baptismal

1 - Grand Piano

1 - Electric Organ

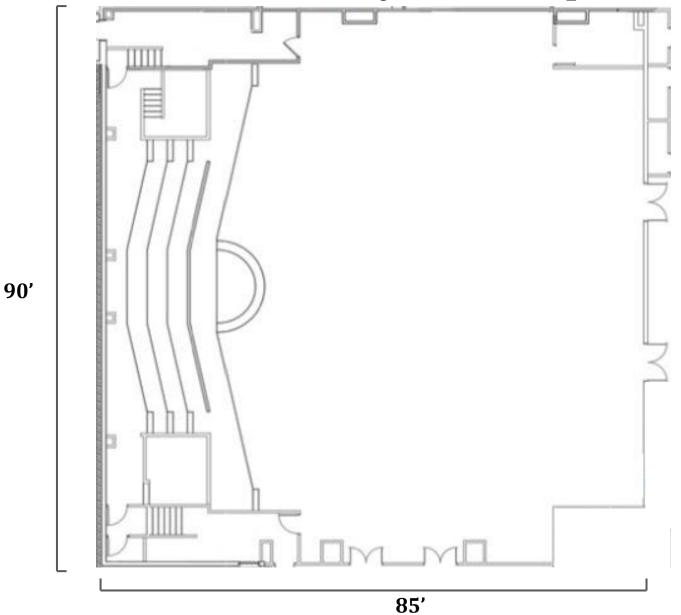
2 - Large Projector Screens

1 - Full A/V Capability

1 - Theatrical Lighting

1 - Concert Quality Audio System

Student Ministry Worship Room



Student Ministry Worship Room Category: Large Gathering Rooms





- Located On: 1st Floor
- Closest Entry Door: East 3 & 4,
 North 1
- Max Capacity: 650
- Custom Setup Available: Yes

Room Assets

650 - Padded Chairs

1 - Baptismal

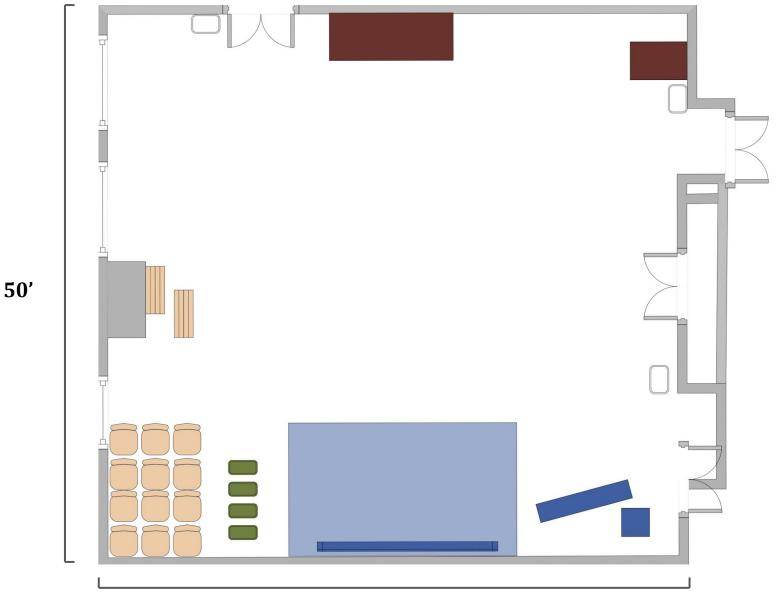
1 - Grand Piano

2 - Projectors

1 - Full A/V Capability

1 - Theatrical Lighting

Room 121- Woodward Hall



48'

Room 121 - Woodward Hall Category: Large Gathering Rooms





Located On: 1st Floor

• Closest Entry Door: West 2

• Max Capacity: 200

• Custom Setup Available: Yes

Room Assets

200 - Padded Chairs 1 - Lectern

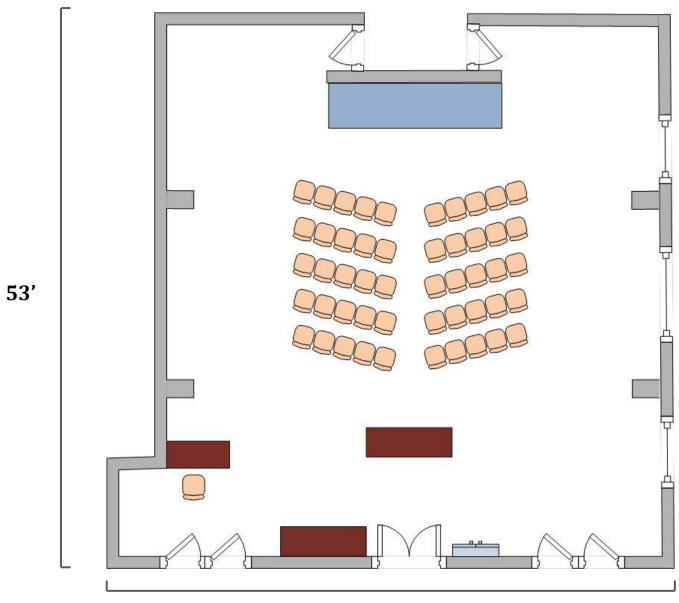
1 - Stage Riser

Capacity: 1 - Keyboard

-200 Theatre Style 1 - Overhead Projector

-104 w/ 13 Round Tables 1 - Full A/V Capability

Room 221- Ross Hall



50'

Room 221 - Ross Hall Category: Large Gathering Rooms





Located On: 2nd Floor

• Closest Entry Door: West 2 & 3

• Max Capacity: 200

• Custom Setup Available: Yes

Room Assets

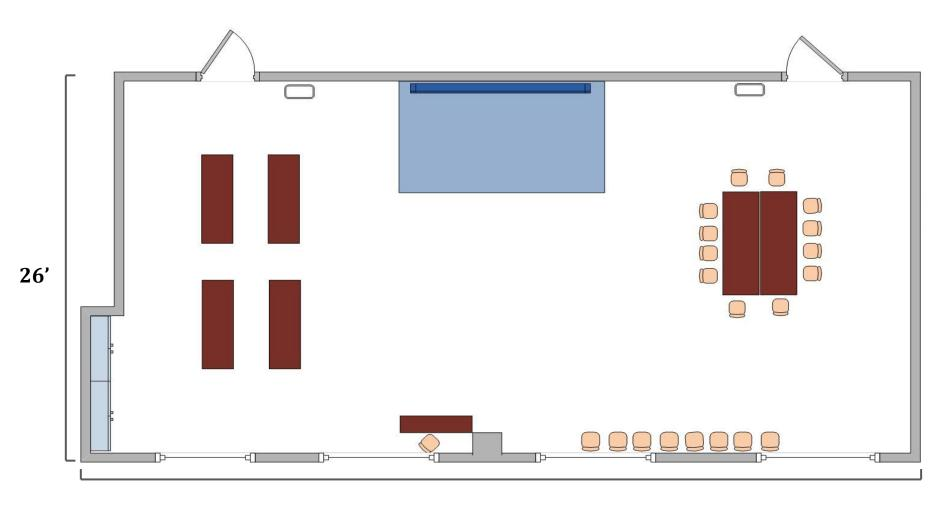
200 - Padded Chairs 2 - 18" x 96" Table

Capacity:

- -200 Theatre Style
- -120 w/ 15 Round Tables

- 1 Lectern
- 1 Stage Riser
- 1 Overhead Projector
- 1 Full A/V Capability

Room 216 – Moog Hall



Room 216 - Moog Hall Category: Large Gathering Rooms





- Located On: 2nd Floor
- Closest Entry Door: East 1
- Max Capacity: 100
- Custom Setup Available: Yes

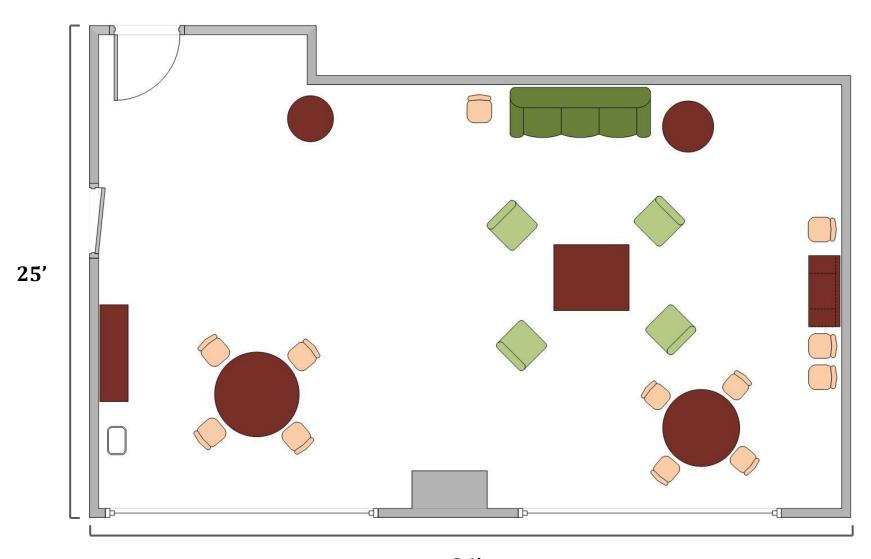
Room Assets

- 48 Padded Chairs
- 6 8' Rectangular Tables

Capacity:

- -100 Theatre Style
- -88 w/ 11 Round Tables

- 1 Portable Dry Erase Board
- 1 Lectern
- 1 Overhead Projector
- 1 Stage Riser
- 1 Full A/V Capability



Room 118 Category: Classrooms





Located On: 1st Floor

• Closest Entry Door: East 1

• Max Capacity: 20

• Custom Setup Available: Yes

Room Assets

12 - Wooden Chairs

4 - Upholstered Chairs

1 - Couch

1 - Square Coffee Table

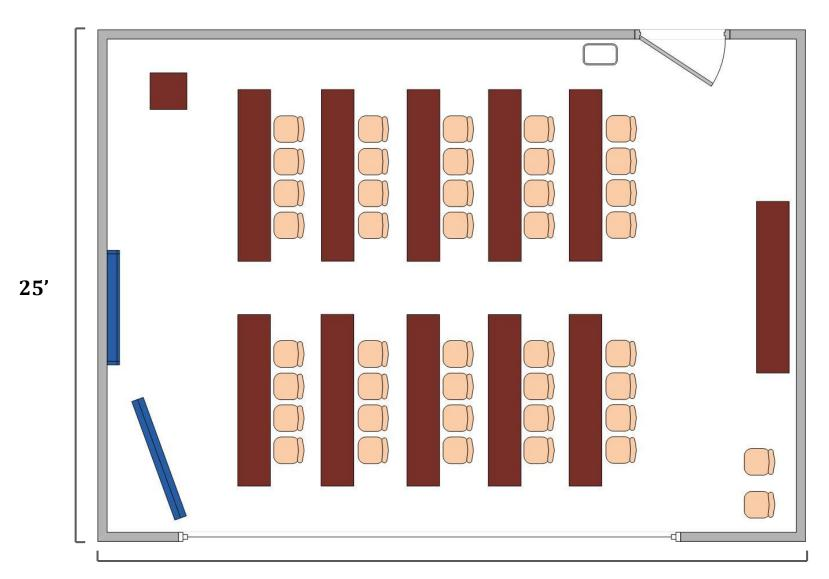
2 - 8' Round Tables

1 - Credenza

2 - Side Tables

1 - Blu-ray Player

1 - TV



Room 120 Category: Classrooms





Located On: 1st Floor

• Closest Entry Door: East 1

• Max Capacity: 40

• Custom Setup Available: No

Room Assets

40 - Chairs

11 - 6' Seminar Table

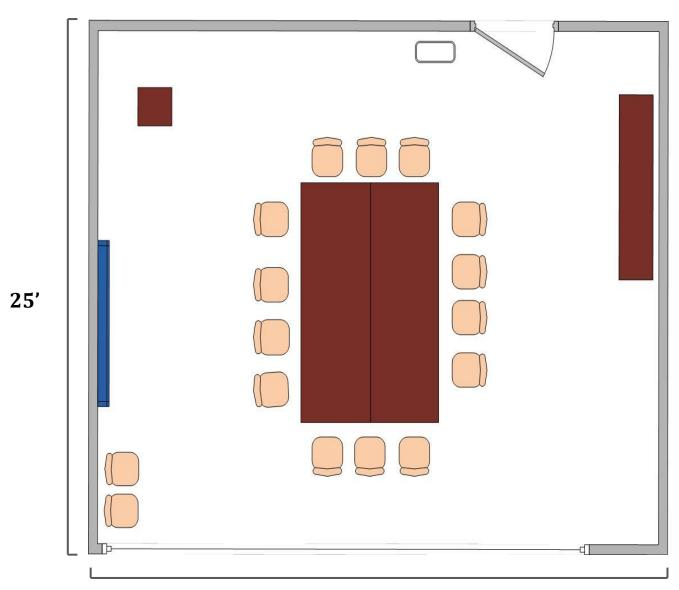
1 - Lectern

1 - Large Dry Erase Board

1 - Blu-ray Player

1 - TV

1 - Computer Compatible



18'

Room 122 Category: Classrooms



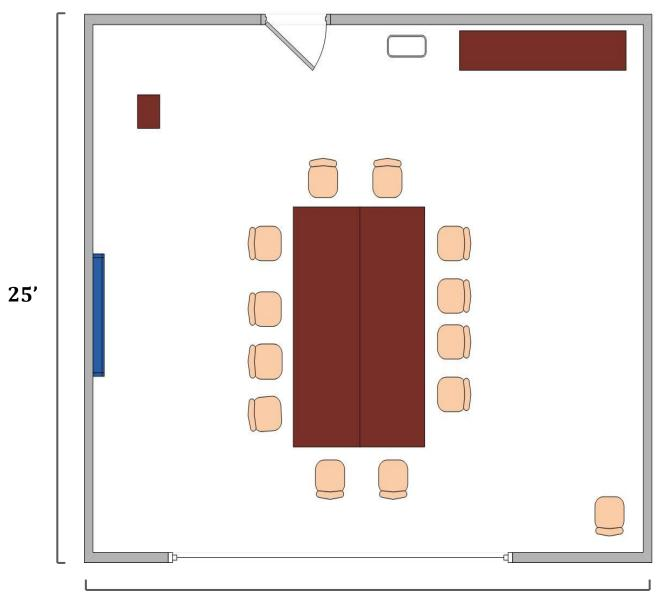


- Located On: 1st Floor
- Closest Entry Door: East 2
- Max Capacity: 32
- Custom Setup Available: Yes

Room Assets

- 32 Chairs
- 2 8' Rectangular Tables
- 1 6' Seminar Table
- 1 Lectern

- 1 Computer Compatible
- 1 Blu-ray Player
- 1 TV



Room 128 Category: Classrooms





Located On: 1st Floor

• Closest Entry Door: East 2

• Max Capacity: 24

• Custom Setup Available: Yes

Room Assets

24 - Chairs

2 - 8' Rectangular Tables

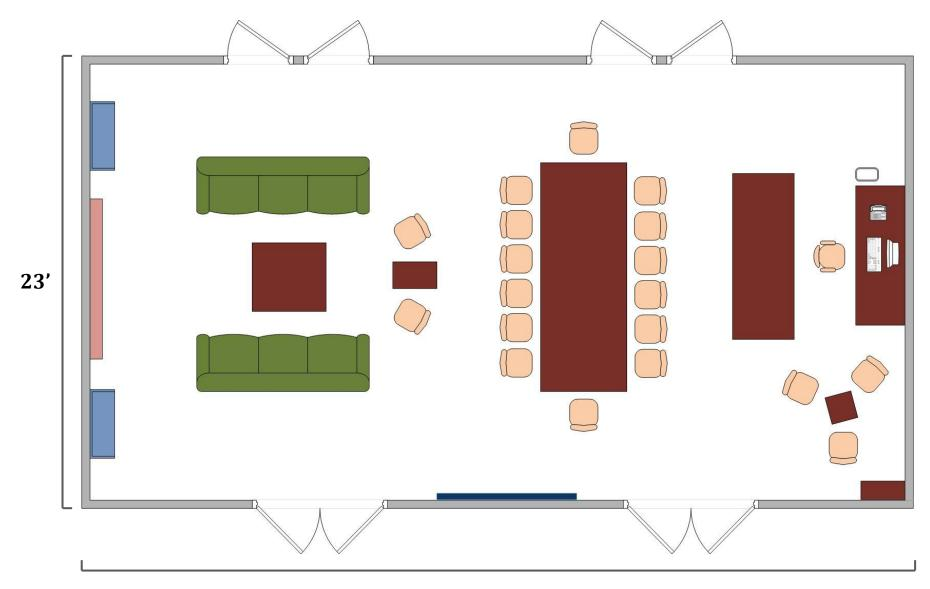
1 - 6' Seminar Table

1 - Lectern

1 - TV

1 - Computer Compatible

Room 158 – Serve Suite



Room 158 - Serve Suite Category: Classrooms





Located On: 1st Floor

• Closest Entry Door: East 3 & 4

• Max Capacity: 24

• Custom Setup Available: No

Room Assets

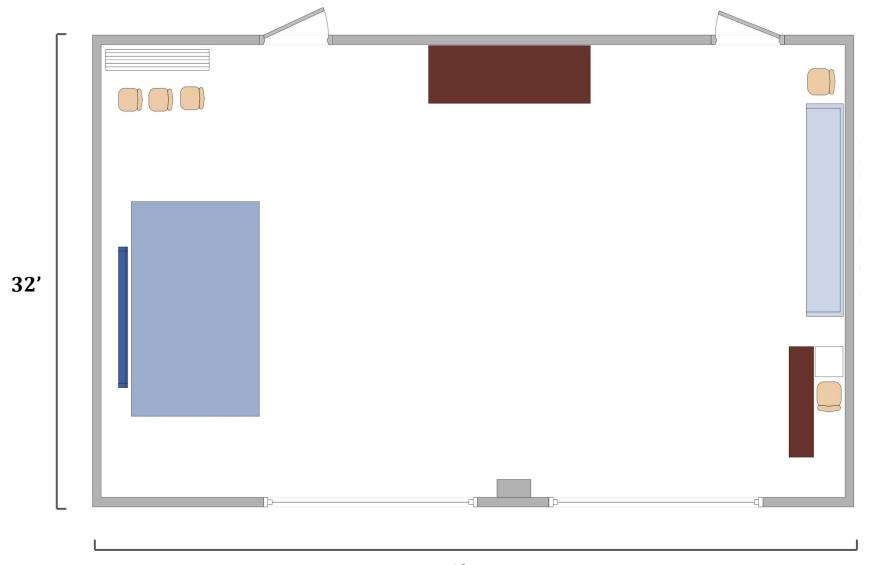
15 - Chairs

1 - 10' Conference Table

3 - Coffee Tables

2 - Couches

1 - Fireplace



Room 211 Category: Classrooms





Located On: 2nd Floor

• Closest Entry Door: West 1

• Max Capacity: 75

• Custom Setup Available: Yes

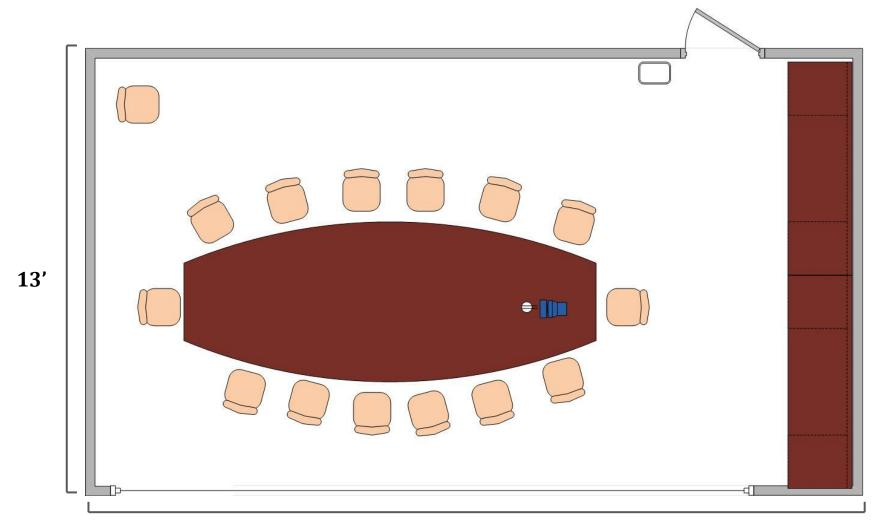
Room Assets

75 - Padded Chairs

Capacity:


- -75 Theatre Style
- -48 w/ 6 Round Tables

- 1 Lectern
- 1 Stage Riser
- 1 Overhead Projector
- 1 Full A/V Capability



Room 214 Category: Classrooms





Located On: 2nd Floor

• Closest Entry Door: East 1

• Max Capacity: 22

• Custom Setup Available: No

Room Assets

22 - Padded Chairs

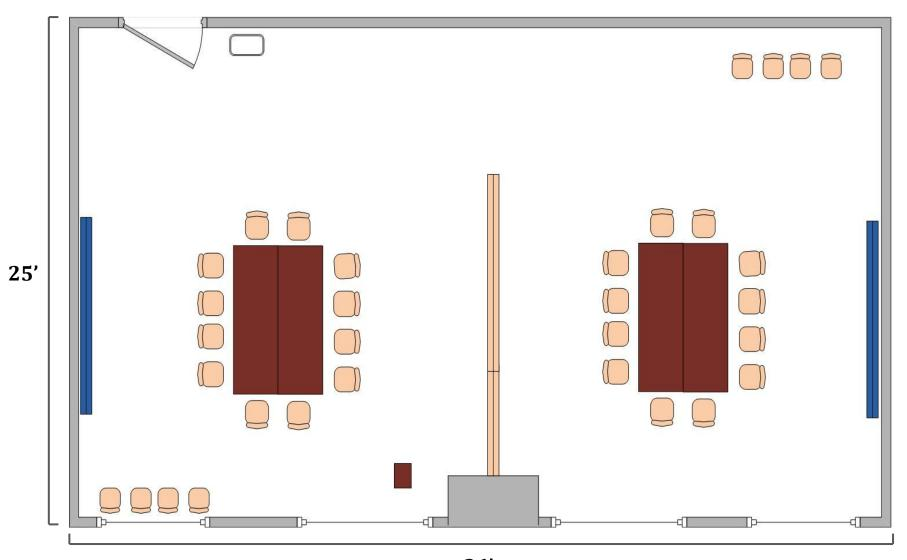
1 - Conference Table

1 - Conference Phone

1 - Small Refrigerator

1 - Microwave

1 - Overhead Projector



Room 218 Category: Classrooms





- Located On: 2nd Floor
- Closest Entry Door: East 1 & 2
- Max Capacity: 48
- Custom Setup Available: Yes

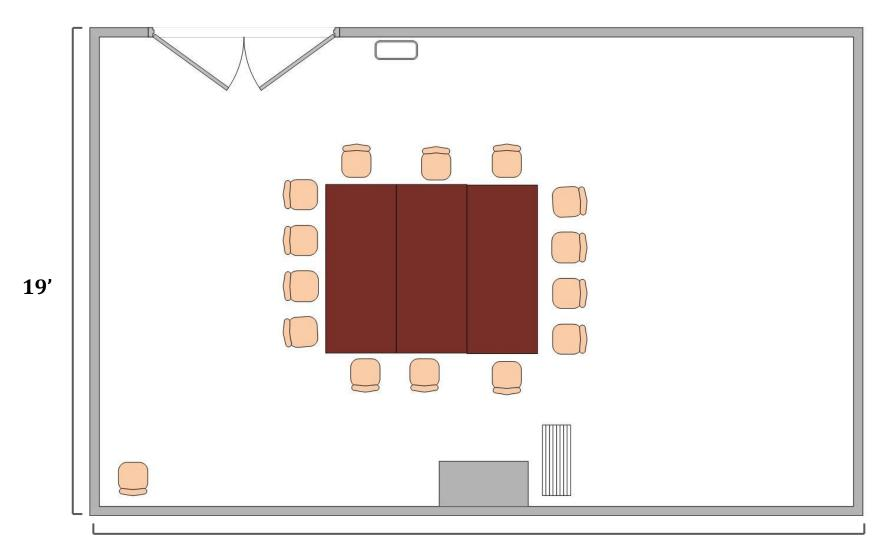
Room Assets

48 - Padded Chairs

4 - 8' Rectangular Tables

2 - Fixed Dry Erase Board

1 - Lectern



Room 219 Category: Classrooms





Located On: 2nd Floor

• Closest Entry Door: West 2

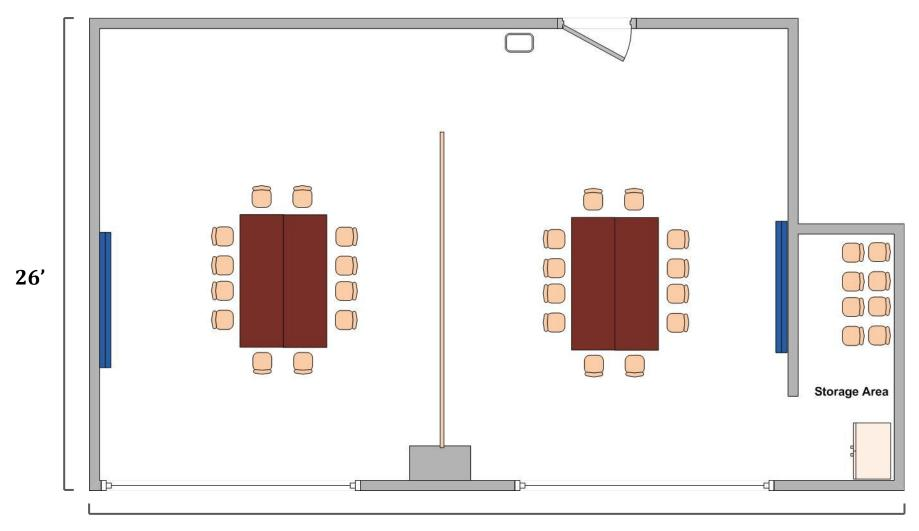
• Max Capacity: 40

• Custom Setup Available: Yes

Room Assets

40 - Padded Chairs

4 - 8' Rectangular Tables



36′

Room 220 Category: Classrooms





Located On: 2nd Floor

• Closest Entry Door: East 2

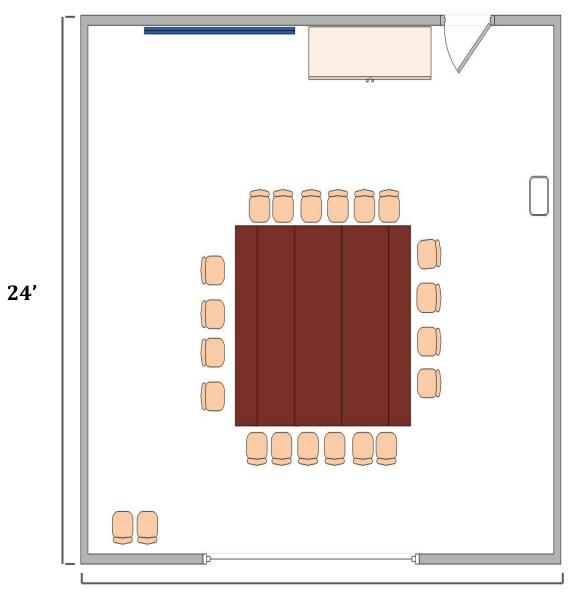
• Max Capacity: 48

• Custom Setup Available: Yes

Room Assets

48 - Padded Chairs 5 - 8' Rectangular Tables

2 - Fixed Dry Erase Board



Room 223 Category: Classrooms





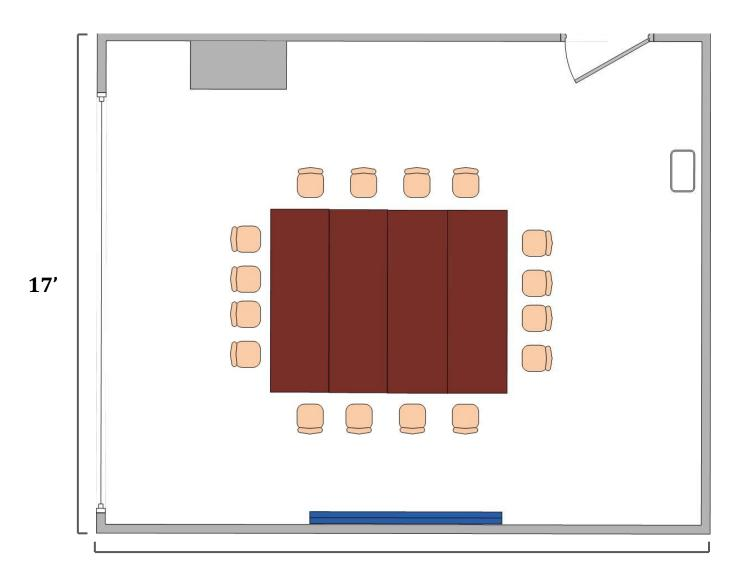
- Located On: 2nd Floor
- Closest Entry Door: West 3
- Max Capacity: 24
- Custom Setup Available: Yes

Room Assets

24 - Padded Chairs

3 - 8' Rectangular Tables

- 1 Fixed Dry Erase Board
- 2 8' Seminar Tables



Room 224 Category: Classrooms





Located On: 2nd Floor

• Closest Entry Door: East 2

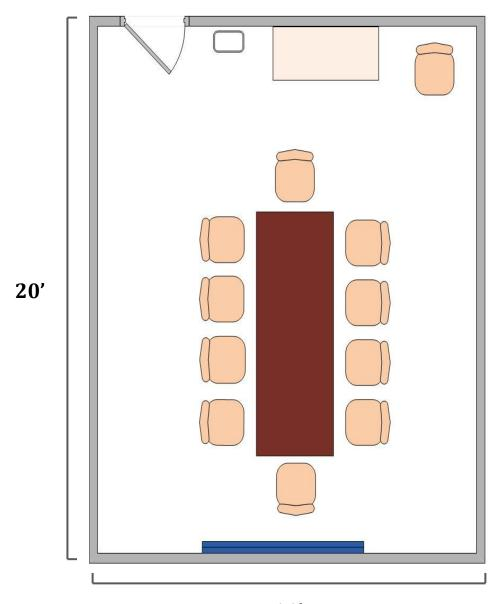
• Max Capacity: 18

• Custom Setup Available: Yes

Room Assets

16 - Padded Chairs3 - 8' Rectangular Tables

1 - Fixed Dry Erase Board



Room 225 Category: Classrooms





Located On: 2nd Floor

• Closest Entry Door: West 3

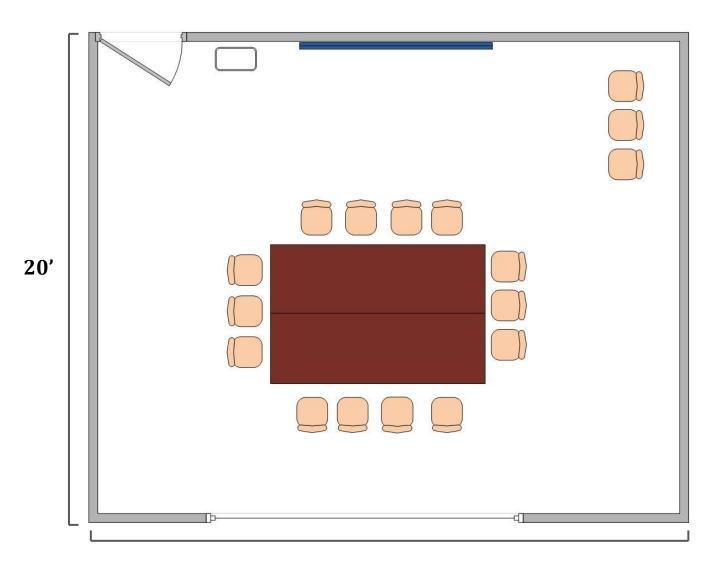
• Max Capacity: 16

• Custom Setup Available: No

Room Assets

16 - Padded Chairs1 - 8' Rectangular Tables

1 - Fixed Dry Erase Board



Room 229 Category: Classrooms





Located On: 2nd Floor

• Closest Entry Door: West 3

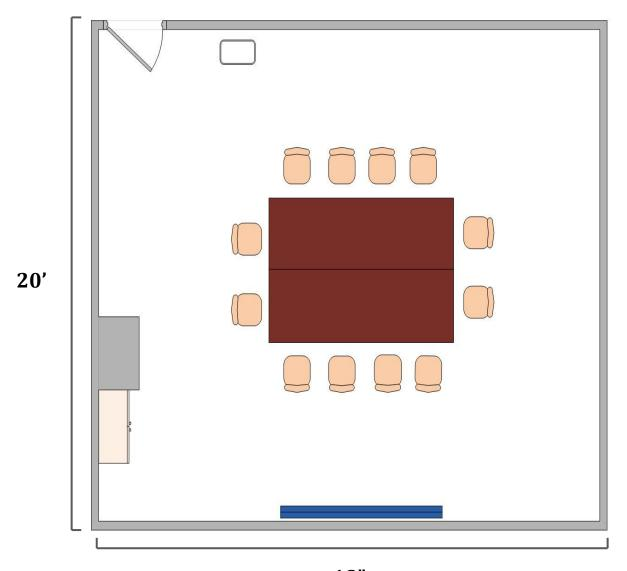
Max Capacity: 24

• Custom Setup Available: Yes

Room Assets

24 - Padded Chairs3 - 8' Rectangular Tables

1 - Fixed Dry Erase Board



Room 238 Category: Classrooms





Located On: 2nd Floor

• Closest Entry Door: East 2

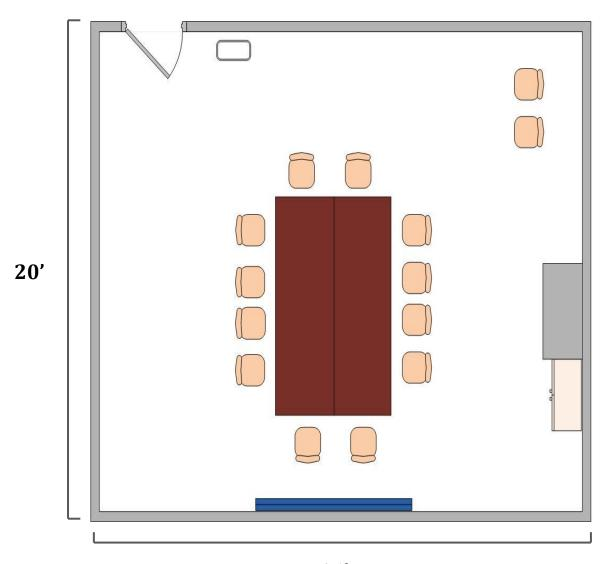
Max Capacity: 18

• Custom Setup Available: Yes

Room Assets

18 - Padded Chairs3 - 8' Rectangular Tables

1 - Fixed Dry Erase Board



Room 240 Category: Classrooms





Located On: 2nd Floor

• Closest Entry Door: East 2

• Max Capacity: 18

• Custom Setup Available: Yes

Room Assets

18 - Padded Chairs 3 - 8' Rectangular Tables

1 - Fixed Dry Erase Board